TROPITONE[®]



CURVE LOUNGE CHAIR

TROPITONE



ASSEMBLY INSTRUCTIONS

Congratulations on the purchase of your Tropitone[®] Curve Lounge Chair. Please read all instructions carefully before assembling and using this product. Keep this guide for future reference.

CAUTION!

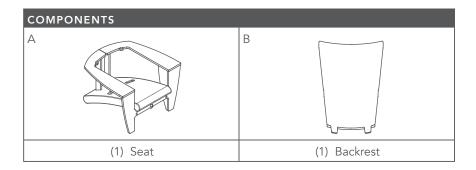
ASSEMBLED FURNITURE IS HEAVY. ASSEMBLE AT PLACE OF USE. Assemble furniture on a soft surface (i.e.: carpet, cardboard) to prevent scratches.

Do not assemble with electrical tools, including battery powered ones.

Do not try to lift or flip furniture components with only one person. Components may be heavy and awkward to handle, and may result in injury to persons or damage to property if not lifted properly.

 \checkmark Check that all hardware and components are provided before you start assembly.

REQUIRED TOOL(S)	HARDWARE
	3
Phillips #2 Screwdriver	(4) Screws 1/4" x 2"



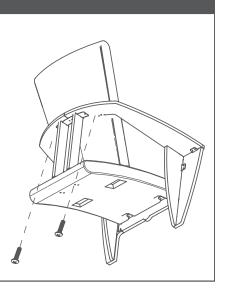
TROPITONE



ASSEMBLY STEP ONE

(2) 1/4" x 2"

Insert the Backrest into the Seat. DO NOT force the pieces together. There will be a 1/2" gap between the bottom of the Backrest and Seat. This is correct. Loosely install 2 screws to connect the Backrest to the frame.

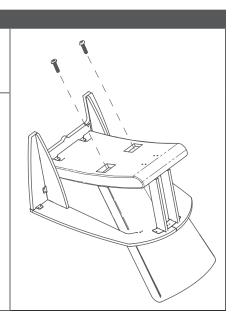


ASSEMBLY STEP TWO



(2) 1/4" x 2"

Turn the chair upside down and install 2 screws to connect the Backrest to the Seat. Fully tighten these screws. Fully tighten the 2 screws installed in Step One.



TROPITONE

CARE INSTRUCTIONS

For care and cleaning instructions, refer to the Tropitone[®] Care, Maintenance, Safety & Warranty Information guide included with your furniture and available at www.tropitone.com/warranty.

CUSTOMER SERVICE

If you have difficulty understanding any of the instructions and need assistance while assembling your Curve components, please call Tropitone's Customer Service Center at 949.951.2010.

Tropitone Furniture Co., Inc. 5 Marconi Irvine, California 92618 949 951 2010 www.tropitone.com

Warranty

For our current Warranty and product care information, please visit www.tropitone.com/warranty Part # R9T00024 ©2019 Tropitone Furniture Co., Inc. 07/19

